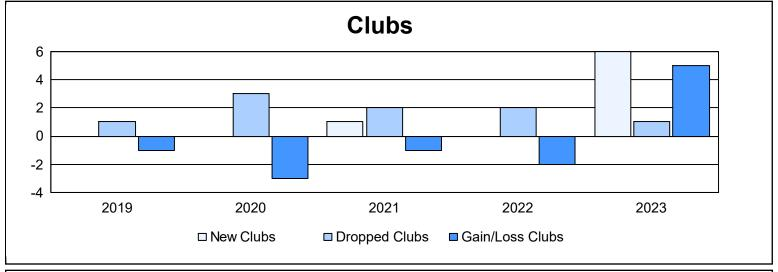
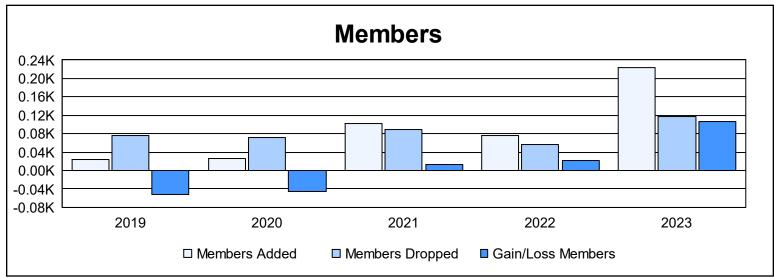
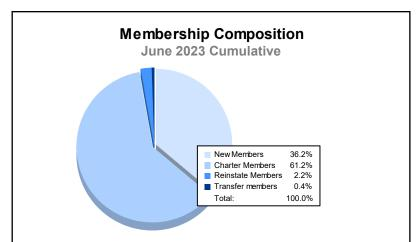
District T 2

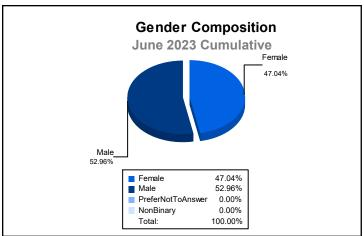
As of June 2023 Cumulative

Year	New Clubs	Dropped Clubs	Gain/ Loss Clubs	New Members	Charter Members	Reinstate Members	Transfer Members	Total Member Added	Total Members Dropped	Gain/ Loss Members
2018-2019	0	1	-1	16	1	3	3	23	75	-52
2019-2020	0	3	-3	15	3	1	6	25	71	-46
2020-2021	1	2	-1	58	25	10	9	102	88	14
2021-2022	0	2	-2	70	0	7	0	77	56	21
2022-2023	6	1	5	81	137	5	1	224	118	106
Average	1	2	0	48	33	5	4	90	82	9









MBR0065 Page 2 of 2 3/6/2024 2:31:52PM